
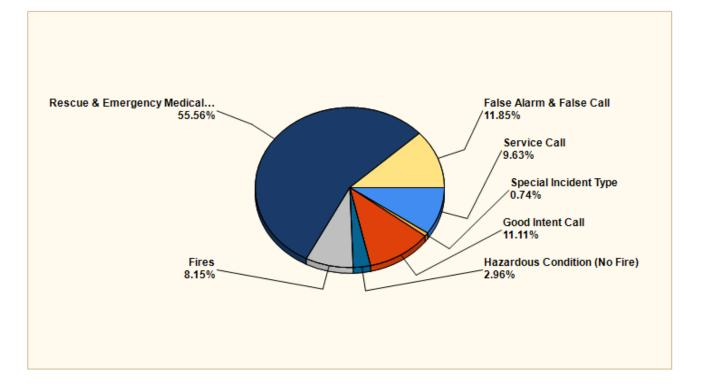


February 2019


| Detailed Breakdown by Incident Type | | | | | | | | |
|---|----------------|---------------|--|--|--|--|--|--|
| INCIDENT TYPE | # INCIDENTS | % of TOTAL | | | | | | |
| 100 - Fire, other | 1 | 0.74% | | | | | | |
| 111 - Building fire | 2 | 1.48% | | | | | | |
| 121 - Fire in mobile home used as fixed residence | 1 | 0.74% | | | | | | |
| 131 - Passenger vehicle fire | 1 | 0.74% | | | | | | |
| 140 - Natural vegetation fire, other | 1 | 0.74% | | | | | | |
| 142 - Brush or brush-and-grass mixture fire | 1 | 0.74% | | | | | | |
| 143 - Grass fire | 3 | 2.22% | | | | | | |
| 154 - Dumpster or other outside trash receptacle fire | 1 | 0.74% | | | | | | |
| 311 - Medical assist, assist EMS crew | 39 | 28.89% | | | | | | |
| 322 - Motor vehicle accident with injuries | 13 | 9.63% | | | | | | |
| 324 - Motor vehicle accident with no injuries. | 22 | 16.30% | | | | | | |
| 352 - Extrication of victim(s) from vehicle | 1 | 0.74% | | | | | | |
| 411 - Gasoline or other flammable liquid spill | 2 | 1.48% | | | | | | |
| 412 - Gas leak (natural gas or LPG) | 1 | 0.74% | | | | | | |
| 462 - Aircraft standby | 1 | 0.74% | | | | | | |
| 500 - Service Call, other | 1 | 0.74% | | | | | | |
| 551 - Assist police or other governmental agency | 1 | 0.74% | | | | | | |
| 554 - Assist invalid | 3 | 2.22% | | | | | | |
| 561 - Unauthorized burning | 7 | 5.19% | | | | | | |
| 571 - Cover assignment, standby, moveup | 1 | 0.74% | | | | | | |
| 600 - Good intent call, other | 1 | 0.74% | | | | | | |
| 611 - Dispatched & cancelled en route | 5 | 3.70% | | | | | | |
| 622 - No incident found on arrival at dispatch address | 3 | 2.22% | | | | | | |
| 631 - Authorized controlled burning | 1 | 0.74% | | | | | | |
| 651 - Smoke scare, odor of smoke | 4 | 2.96% | | | | | | |
| 671 - HazMat release investigation w/no HazMat | 1 | 0.74% | | | | | | |
| 700 - False alarm or false call, other | 1 | 0.74% | | | | | | |
| 743 - Smoke detector activation, no fire - unintentional | 6 | 4.44% | | | | | | |
| 745 - Alarm system activation, no fire - unintentional | 9 | 6.67% | | | | | | |
| 911 - Citizen complaint | 1 | 0.74% | | | | | | |
| TOTAL INCIDENTS: | 135 | 100.00% | | | | | | |

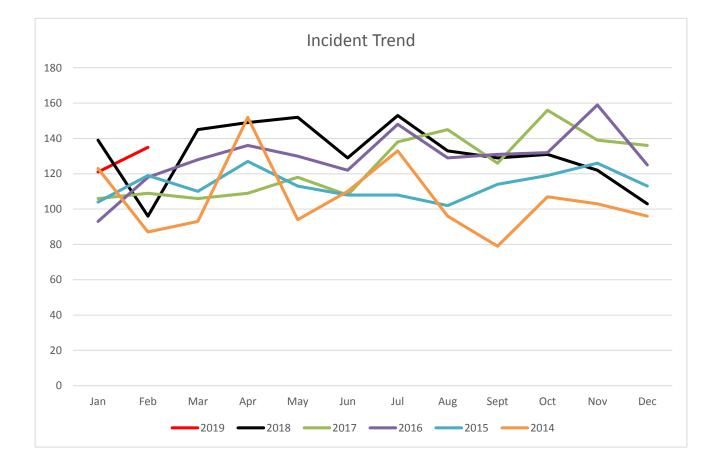






| MAJOR INCIDENT TYPE | # INCIDENTS | % of TOTAL | | |
|------------------------------------|-------------|------------|--|--|
| Fires | 11 | 8.15% | | |
| Rescue & Emergency Medical Service | 75 | 55.56% | | |
| Hazardous Condition (No Fire) | 4 | 2.96% | | |
| Service Call | 13 | 9.63% | | |
| Good Intent Call | 15 | 11.11% | | |
| False Alarm & False Call | 16 | 11.85% | | |
| Special Incident Type | 1 | 0.74% | | |
| TOTAL | 135 | 100.00% | | |










Public Education

| DATE | EVENT | LOCATION | HOURS | NARRATIVE |
|------------|---------------------------------|------------------------|-------|-------------------------|
| 02/01/2019 | Egg drop project | Foley Intermediate | 1.5 | 90 Kids |
| 02/04/2019 | Heartsaver CPR | Station 1 | 2 | 9 Adults |
| 02/07/2019 | Safety Talk | Mama Lou's | 1.5 | 25 Adults |
| 02/07/2019 | Safety Talk | Magnolia Springs | 1.5 | 98 Kids & 7 Adults |
| 02/08/2019 | Egg drop project | Magnolia school | 1.5 | 90 Kids |
| 02/08/2019 | Station Tour | Station 1 | 0.75 | 20 Adults & Kids |
| 02/11/2019 | Heartsaver CPR | Station 1 | 2 | 17 Adults |
| 02/16/2019 | Heartsaver CPR | Station 1 | 2 | 15 Adults |
| 02/16/2019 | Heartsaver First Aid | Station 1 | 2 | 15 Adults |
| 02/18/2019 | Heartsaver First Aid | Station 1 | 2 | 17 Adults |
| 02/20/2019 | First Aid for Boy Scouts | Station 1 | 1.5 | 4 Kids & 8 Adults |
| 02/25/2019 | Healthcare Provider CPR | Station 1 | 2 | 9 Adults |
| 02/25/2019 | Coloring contest pizza party | Elementary School | 1.5 | 61 Kids & 3 Adults |
| 02/26/2019 | Coloring contest pizza party | Swift School | 1 | 6 kids & 2 adults |
| 02/27/2019 | Coloring contest pizza party | Magnolia school | 1 | 28 Kids &2 Adults |
| 02/28/2019 | Read across America | Magnolia school | 1 | 40 Kids |
| 03/01/2019 | Career Day | Foley Middle School | 3 | 770 Kids & 10 Adults |

Total Contacts – 1346





Inspections

| | JAN | FEB | MAR | APR | ΜΑΥ | JUN | JUL | AUG | SEP | ост | NOV | DEC | 2019 Totals |
|-------------------------|-----|-----|-------|-----|-----|------|-----|-----|-----|-----|-----|-----|----------------|
| Plan Review | JAN | FLD | IVIAN | AFN | | JOIN | 101 | AUG | JLF | 001 | | DLC | TOTAIS |
| Commercial | 11 | 34 | 0 | 0 | 0 | 0 | 0 | 0 | 0 | 0 | 0 | 0 | 45 |
| Multi-Family | 0 | 4 | 0 | 0 | 0 | 0 | 0 | 0 | 0 | 0 | 0 | 0 | 4 |
| Subdivisions | 0 | 0 | 0 | 0 | 0 | 0 | 0 | 0 | 0 | 0 | 0 | 0 | 0 |
| | | | | | | | | | | | | | |
| Public | | | | | | | | | | | | | |
| Contacts/Meetings | 507 | 626 | 0 | 0 | 0 | 0 | 0 | 0 | 0 | 0 | 0 | 0 | 1133 |
| | | | | | | | | | | | | | |
| New Construction Insp | | | | | | | | | | | | | |
| Assembly | 2 | 20 | 0 | 0 | 0 | 0 | 0 | 0 | 0 | 0 | 0 | 0 | 22 |
| Business | 41 | 12 | 0 | 0 | 0 | 0 | 0 | 0 | 0 | 0 | 0 | 0 | 53 |
| Education | 0 | 1 | 0 | 0 | 0 | 0 | 0 | 0 | 0 | 0 | 0 | 0 | 1 |
| Factory | 3 | 1 | 0 | 0 | 0 | 0 | 0 | 0 | 0 | 0 | 0 | 0 | 4 |
| Institutional | 0 | 0 | 0 | 0 | 0 | 0 | 0 | 0 | 0 | 0 | 0 | 0 | 0 |
| Mercantile | 28 | 24 | 0 | 0 | 0 | 0 | 0 | 0 | 0 | 0 | 0 | 0 | 52 |
| Residential Single | 40 | 33 | 0 | 0 | 0 | 0 | 0 | 0 | 0 | 0 | 0 | 0 | 73 |
| Residential Multi | 20 | 54 | 0 | 0 | 0 | 0 | 0 | 0 | 0 | 0 | 0 | 0 | 74 |
| | | | | | | | | | | | | | |
| Total New | 134 | 145 | 0 | 0 | 0 | 0 | 0 | 0 | 0 | 0 | 0 | 0 | 279 |
| | | | | | | | | | | | | | |
| Existing Occupancy Insp | | | | | | | | | | | | | |
| Assembly | 26 | 55 | 0 | 0 | 0 | 0 | 0 | 0 | 0 | 0 | 0 | 0 | 81 |
| Business | 39 | 6 | 0 | 0 | 0 | 0 | 0 | 0 | 0 | 0 | 0 | 0 | 45 |
| Education | 27 | 0 | 0 | 0 | 0 | 0 | 0 | 0 | 0 | 0 | 0 | 0 | 27 |
| Factory | 0 | 3 | 0 | 0 | 0 | 0 | 0 | 0 | 0 | 0 | 0 | 0 | 3 |
| Institutional | 0 | 0 | 0 | 0 | 0 | 0 | 0 | 0 | 0 | 0 | 0 | 0 | 0 |
| Mercantile | 2 | 7 | 0 | 0 | 0 | 0 | 0 | 0 | 0 | 0 | 0 | 0 | 9 |
| Residential Single | 0 | 0 | 0 | 0 | 0 | 0 | 0 | 0 | 0 | 0 | 0 | 0 | 0 |
| Residential Multi | 0 | 33 | 0 | 0 | 0 | 0 | 0 | 0 | 0 | 0 | 0 | 0 | 33 |
| | | | | | | | | | | | | | |
| Total Existing | 94 | 104 | 0 | 0 | 0 | 0 | 0 | 0 | 0 | 0 | 0 | 0 | 198 |
| TOTAL INSPECTIONS | 228 | 249 | 0 | 0 | 0 | 0 | 0 | 0 | 0 | 0 | 0 | 0 | 477 |